


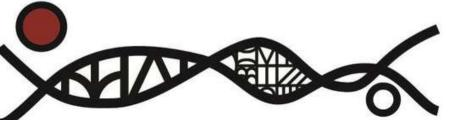
Phuket, Thailand



METADEE ELITE CONCEPT

METADEE VILLA CONCEPT





ONE HOTEL | TWO CONCEPTS

Metadee Elite: Chic, Artistic, Active, Fun, Colorful Designed.
Metadee Resort: Relax, Comfortable, Nature, Tranquil and Peaceful



RESTAURANT

BUILDINGS

MOON TERRACE ROOFTOP BAR 11 STAR 87

BIRD 86

HOUSE 85







SPORTS BAR

16 RAY 88 17 REEF 84

FACILITIES

LOBBY

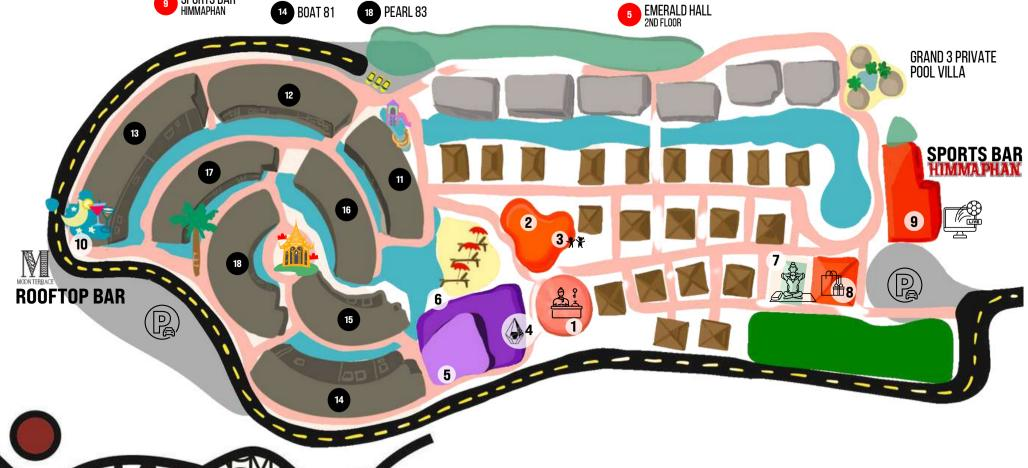


FITNESS



KIDS CLUB

8 ANGIE'S GIFT SHOP



UNIQUE EXPERIENCE:

 LONGEST pool in kata, 800m. Free and Paid activities: water scooters, water polo, paddling board and more.

LOCATION, LOCATION, LOCATION:

 10 minutes stroll from the beach, with a complimentary shuttle service.

PREMIUM ACCOMODATION FACILITIES

- NEW suites and tradtional villas
- SPACE: starts from 50sqm up to 210sqm

BEST HOTEL GYM

Our expansive 200 Sqm and 30 machines with steam room

CULINARY DELIGHTS:

3 restaurant outlets:

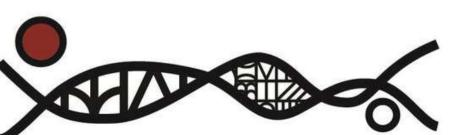
- All day dining,
- Sports bar
- <u>Luxury</u> Rooftop Restaurant Moon Terrace.





Promthep Cape Kata Night Market Big Buddha Kata Beach Patong

4.3 KM



10 KM

0.8 KM

NEARBY ATTRACTION

8 KM

0.7 KM

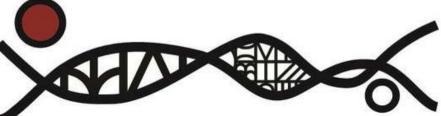




Room Type	Total of rooms	Size (Sqm.)			
Metadee Elite Concept					
Junior Suite with Terrace	104	54			
Junior Suite with Pool Access	37	54			
Junior Suite with Pool Access (Upper)	47	54			
Executive 2 Bedroom Suite	2	110			
Executive 3 Bedroom Suite	4	150			
Metadee Resort Concept					
Deluxe Pool View	26	50			
Deluxe Pool Access	24	50			
Access Pool Villa	9	90			
Private Pool Villa	11	120			
Grand Three Bedroom Private Pool Villa	1	415			
Grand Total	265				

ACCOMMODATION



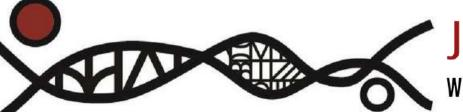


METADEE ELITE CONCEPT Modern, Energetic, Design










JUNIOR SUITE
WITH POOL ACCESS / WITH TERRACE

Features : Modern style

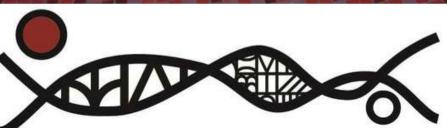
Size : 54 sqm










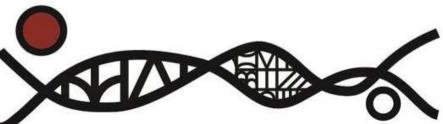


TWO/THREE EXECUTIVE BEDROOM

Features : Pool Access





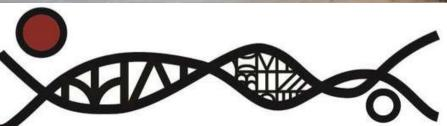


METADEE RESORT CONCEPT Lush, Tranquil, Tropical









DELUXE POOL

VIEW ROOM / ACCESS ROOM

Size

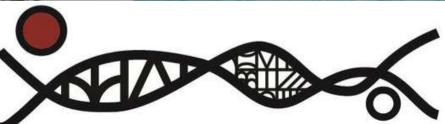
:50 sqm












POOL VILLA

ACCESS

Features : Pool Access





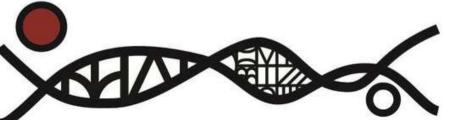










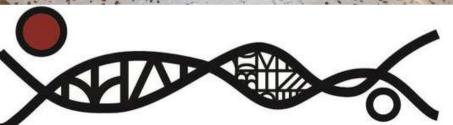


FACILITIES AND ACTIVITIES










FB Outlets





EXPERIENCE









SUSTAINABILITY

WASTE MANAGEMENT

Treating Grev Water

Conserve resources by repurposing water responsibly

Compost

Transform Food waste into nutrientrich compost in our own garden.

Reusable Amenities

Eco-conscious use of long-lasting products for reduced environmental impact.

Recycling

Recycling transforms waste

LOCALLY SOURCING GOODS

We prioritize sustainability, incorporating local ingredients to reduce our carbon footprint responsibly.




RENEWABLE

ENERGY

20% of our entire hotel is powered by solar energy,







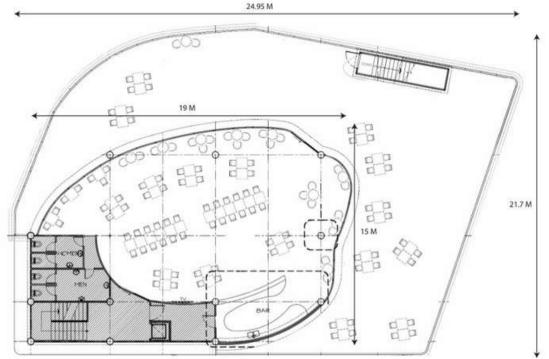


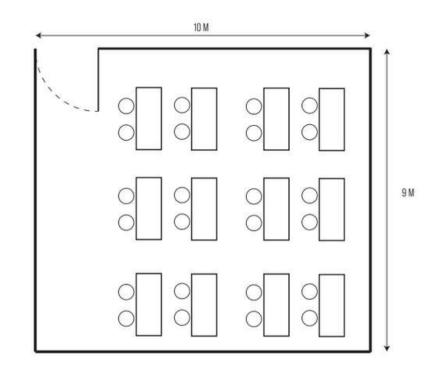


EMERALD HALL



HIMMAPHAN





Name	Area (Sqm)	Height (m)	Classroom (pax)	Theatre (pax)	U-Shape (pax)	Cocktail (pax)	Banquet (pax)
Emerald Hall	270	4	40-60	80-100	35	100	200
Himmaphan Meeting Room	80	3.3	20	30-40	16-20	50	40



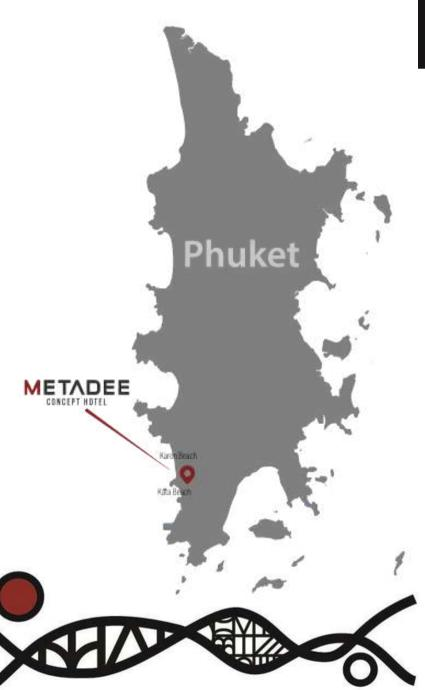












LOCATION & DISTANCE

Ph	uket Airport	40	KM
Ra	•	10	KM
• Ch	erng Talay	25	KM
Ka	0 ,	20.3	KM
	ii Harn	8.2	KM



Phuket, Thailand